







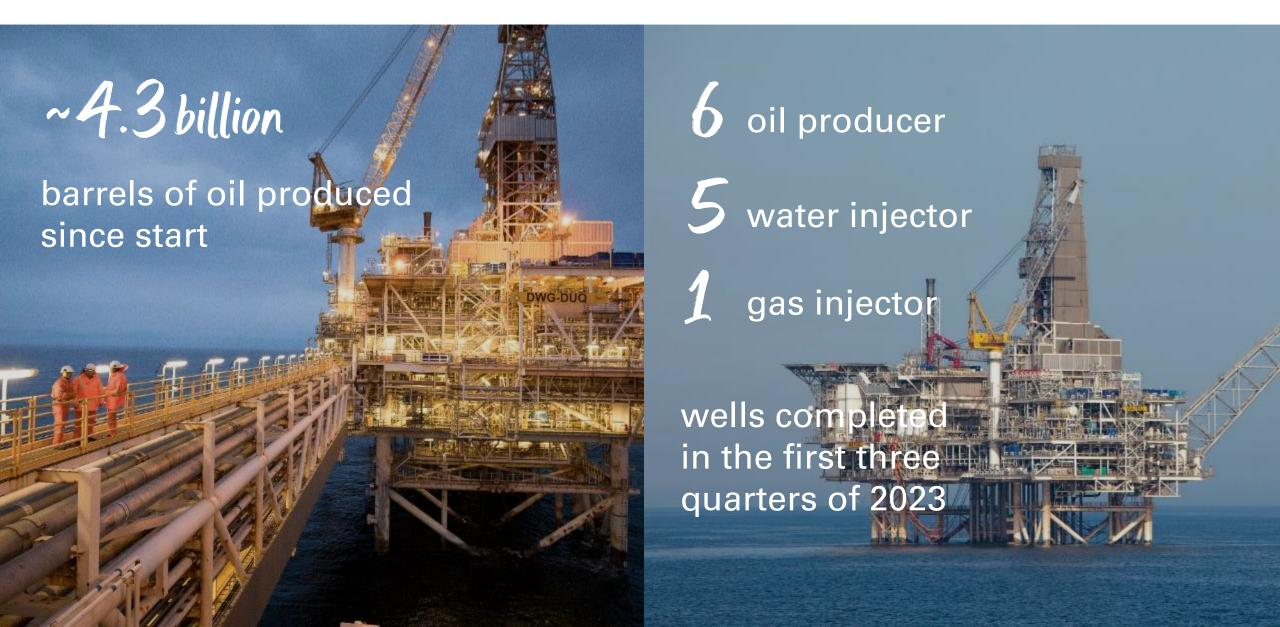




# Performance (end of 3Q 2023)

368
14
20
3
365
86
1,738
49
1,109
25
653
4.5

# 3Q 2023 highlights - ACG



# 3Q 2023 highlights - ACE project



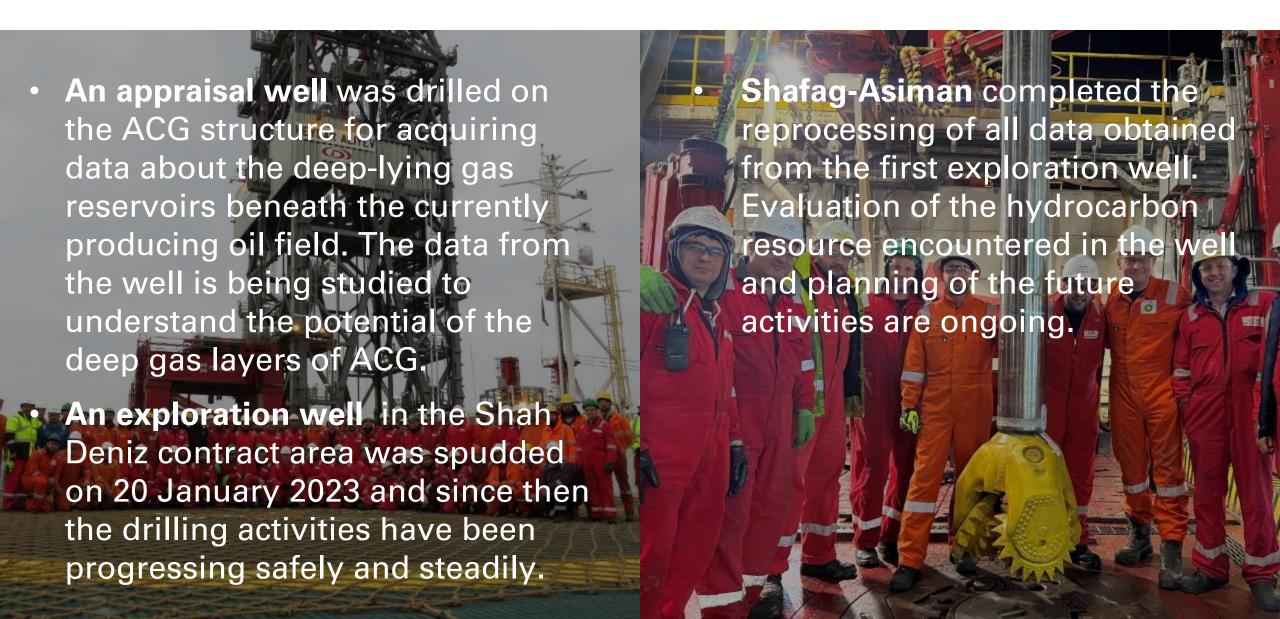
### 3Q 2023 highlights - Shah Deniz



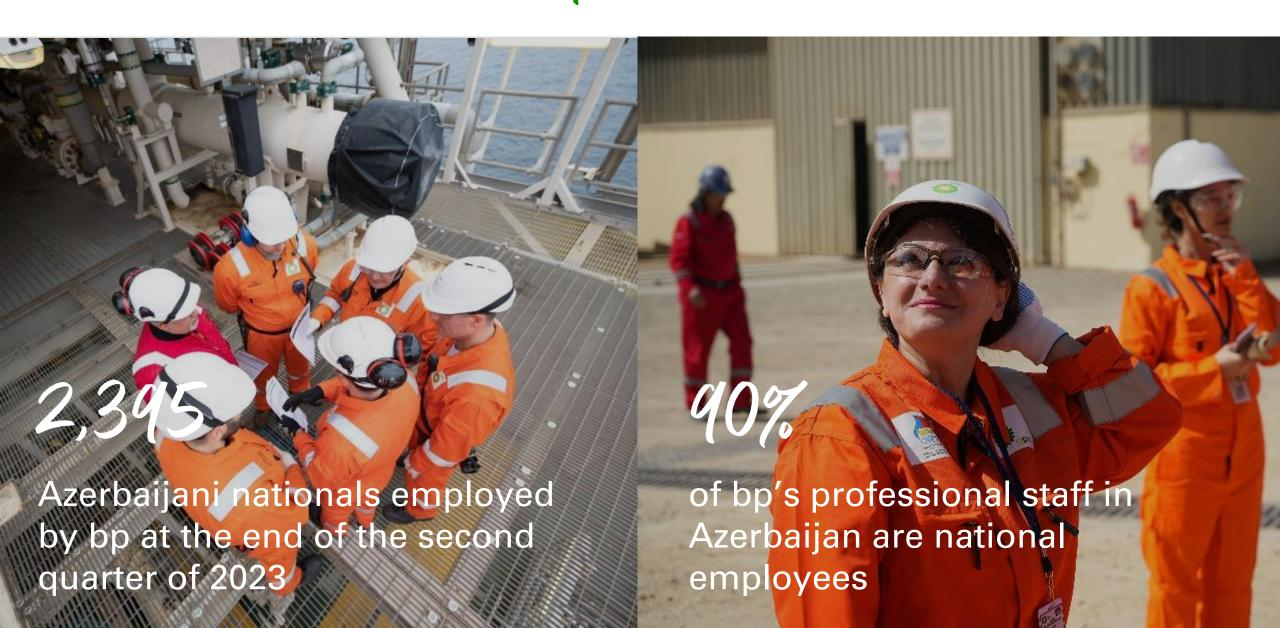
# 3Q 2023 highlights - Sangachal terminal



### 3Q 2023 highlights - exploration



# 3Q 2023 highlights - bp employees



## 3Q 2023 highlights - local content

National contractors/suppliers (Azerbaijan, Georgia,Türkiye region)	Number	Spend (\$ million)	
<ul> <li>Small and medium enterprises</li> </ul>	216	276.8	
<ul> <li>State-owned companies</li> </ul>	24	35.1	60% of total third-party
<ul> <li>Joint ventures with national partners</li> </ul>	14	535.9	expenditure
<ul> <li>In-country spend with foreign suppliers</li> </ul>	94	271.3	
Total in-country spend <sup>1</sup>	348	1.119.1	

1. This amount represents bp's direct spend with national suppliers and indirect (subcontracted) spend on national labour/services/materials in contracts with the international suppliers working in the region.



### 3Q 2023 highlights - social initiatives

#### Social spend in Azerbaijan

(\$ million disbursed)

bp & its co-venturers in	
bp-operated projects	1.6
bp 100%	0.8
Total	2.4



