







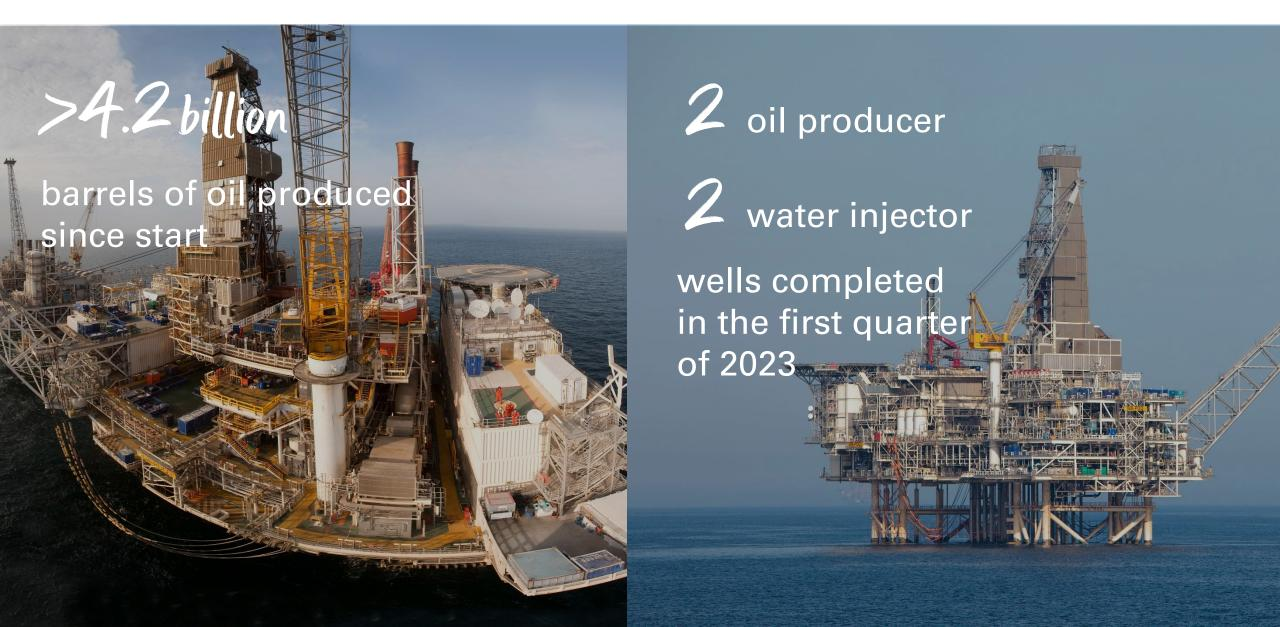




Performance (end of 1Q 2023)

Production ACG	
oil (mb/d)	386
oil (mmte)	5
SD	
gas (bcm)	7
condensate (mmte)	1
Opex (\$ million)	
ACG	115
BTC	34
SD	678
SCP	20
Capex (\$ million)	
ACG	372
BTC	10
SD	194
SCP	2

1Q 2023 highlights - ACG



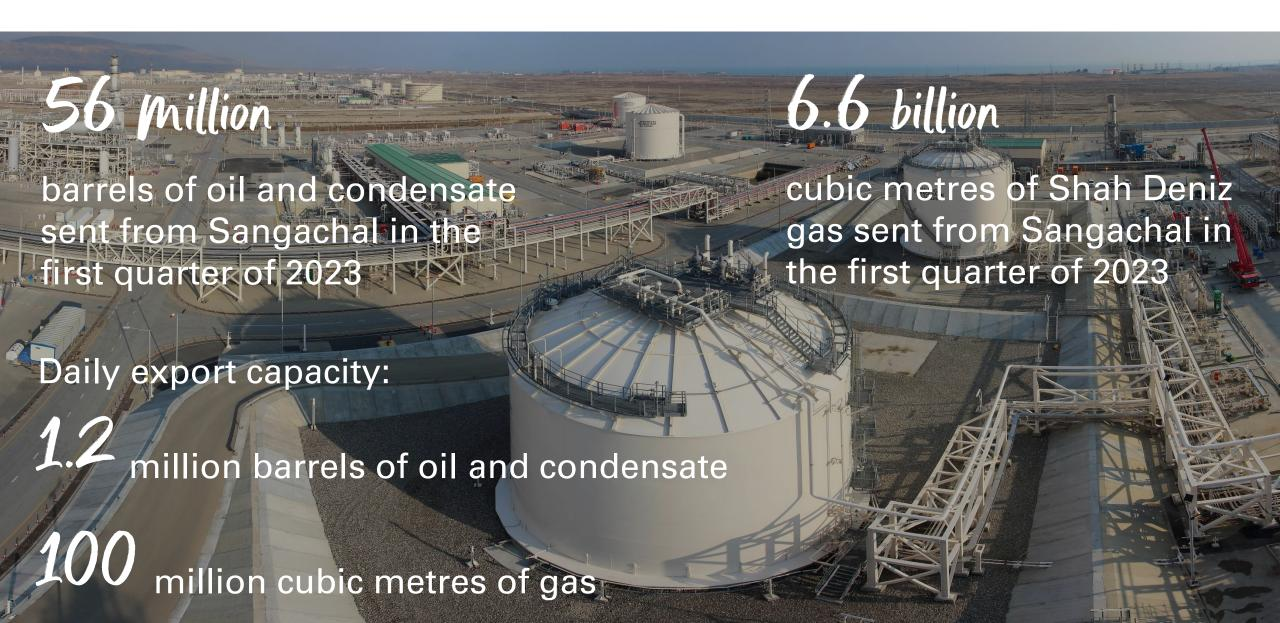
1Q 2023 highlights - ACE project



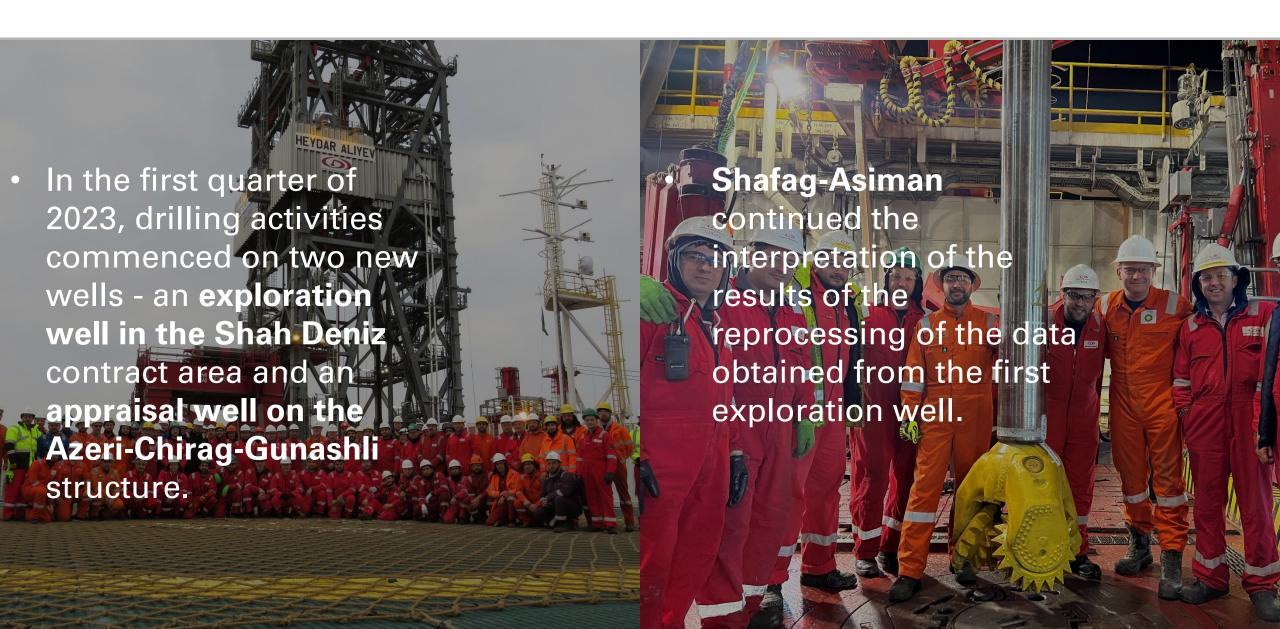
1Q 2023 highlights - Shah Deniz



1Q 2023 highlights - Sangachal terminal



1Q 2023 highlights - exploration



1Q 2023 highlights - bp employees



1Q 2023 highlights - local content

National contractors/suppliers (Azerbaijan, Georgia,Türkiye region)	Number	Spend (\$ million)	
 Small and medium enterprises 	165	79.5	
 State-owned companies 	12	8.6	59% of total third-party
 Joint ventures with national partners 	14	157.2	expenditure
 In-country spend with foreign suppliers 	75	89.8	
Total in-country spend ¹	266	335.1	

1. This amount represents bp's direct spend with national suppliers and indirect (subcontracted) spend on national labour/services/materials in contracts with the international suppliers working in the region.



1Q 2023 highlights - social initiatives

Social spend in Azerbaijan

(\$ million disbursed)

bp 100%	0.1
bp-operated projects	0.7
bp & its co-venturers in	



